#### Inclusive production of $J/\psi$ , $\psi(2S)$ , and $\Upsilon$ states in pNRQCD

#### Xiang-Peng Wang

Nora Brambilla, Hee Sok Chung & Antonio Vairo PRD 105 (2022) 11, L111503 & JHEP 03 (2023) 242

11th CHARM Workshop (2023), Siegen, Germany

17 – 21 July 2023



#### **Outlines**

NRQCD factorization for quarkonioum production

NRQCD LDMEs in pNRQCD

Fit hadroproduction data & polarization predictions

More tests from other hadroproduction observables

Summary & conclusions

## Non-relativistic QCD (NRQCD) factorization

 In the framework of NRQCD factorization (Bodwin, Braaten & Lepage, PRD 51, 1125 (1995)), at relative order  $v^4$ , the inclusive cross section of a spin-1 S-wave quarkonium V is given by

$$\begin{split} \sigma_{V+X} &= \hat{\sigma}_{^{3}S_{1}^{[1]}} \langle \mathcal{O}^{V}(^{3}S_{1}^{[1]}) \rangle + \hat{\sigma}_{^{3}S_{1}^{[8]}} \langle \mathcal{O}^{V}(^{3}S_{1}^{[8]}) \rangle \\ &+ \hat{\sigma}_{^{1}S_{0}^{[8]}} \langle \mathcal{O}^{V}(^{1}S_{0}^{[8]}) \rangle + \sum_{J=0,1,2} \hat{\sigma}_{^{3}P_{J}^{[8]}} \langle \mathcal{O}^{V}(^{3}P_{J}^{[8]}) \rangle. \end{split} \tag{1}$$

- $\hat{\sigma}_n$  are the short-distance-coefficients (SDCs), which can be calculated perturbatively –  $\alpha_s$  expansion,
- $\langle \mathcal{O}^V(^3S_1^{[1]}) \rangle$ ,  $\langle \mathcal{O}^V(^3S_1^{[8]}) \rangle$ ,  $\langle \mathcal{O}^V(^1S_0^{[8]}) \rangle$ ,  $\langle \mathcal{O}^V(^3P_L^{[8]}) \rangle$  are long-distancematrix-elements (LDMEs), which are non-perturbative, universal and have definite v scaling – v expansion.
- NRQCD factorization formalism for  $p_T$ -differential cross section is expected to be valid up to relative order of  $m^2/p_T^2$  (large  $p_T$ !). Nayak, Qiu & Sterman, PLB 613, 45 (2005); PRD 72, 114012 (2005); PRD 74, 074007 (2006); Kang et al. PRD 90, 034006 (2014).

#### Definitions of the NRQCD LDMEs

The definitions of the previously mentioned LDMEs are

$$\langle \mathcal{O}^{V}(^{3}S_{1}^{[1]})\rangle = \langle \Omega|\chi^{\dagger}\sigma^{i}\psi\mathcal{P}_{V(\boldsymbol{P}=\boldsymbol{0})}\psi^{\dagger}\sigma^{i}\chi|\Omega\rangle, \tag{2a}$$

$$\langle \mathcal{O}^V(^3S_1^{[8]})\rangle = \langle \Omega|\chi^\dagger \sigma^i T^a \psi \Phi_\ell^{\dagger ab} \mathcal{P}_{V(\boldsymbol{P}=\boldsymbol{0})} \Phi_\ell^{bc} \psi^\dagger \sigma^i T^c \chi |\Omega\rangle, \tag{2b}$$

$$\langle \mathcal{O}^{V}(^{1}S_{0}^{[8]})\rangle = \langle \Omega|\chi^{\dagger}T^{a}\psi\Phi_{\ell}^{\dagger ab}\mathcal{P}_{V(\boldsymbol{P}=\boldsymbol{0})}\Phi_{\ell}^{bc}\psi^{\dagger}T^{c}\chi|\Omega\rangle, \tag{2c}$$

$$\langle \mathcal{O}^{V}(^{3}P_{0}^{[8]})\rangle = \frac{1}{3}\langle \Omega|\chi^{\dagger}(-\frac{i}{2}\overrightarrow{\boldsymbol{D}}\cdot\boldsymbol{\sigma})T^{a}\psi\Phi_{\ell}^{\dagger ab}\mathcal{P}_{V(\boldsymbol{P}=\boldsymbol{0})} \times \Phi_{\ell}^{bc}\psi^{\dagger}(-\frac{i}{2}\overrightarrow{\boldsymbol{D}}\cdot\boldsymbol{\sigma})T^{c}\chi|\Omega\rangle, \tag{2d}$$

here the operator  $\mathcal{P}_{\mathcal{Q}(\boldsymbol{P})} = \sum\limits_{X} |\mathcal{Q} + X\rangle \langle \mathcal{Q} + X|$  projects onto a state consisting of a quarkonium  $\mathcal{Q}$  with momentum  $\boldsymbol{P}$ , the path-ordered Wilson line  $\Phi_{\ell} = P \exp[-ig \int_0^\infty d\lambda \, \ell \cdot A^{\mathrm{adj}}(\ell\lambda)]$  ensures the gauge invariance.

 It is unclear how to calculate the CO LDMEs from first principle such as lattice, so the CO LDMEs are usually determined through fitting with experimental data.

## Current status of the existing fittings for the $J/\psi$ LDMEs

	$\langle \mathcal{O}^{J/\psi}(^3S_1^{[8]})\rangle$	$\langle \mathcal{O}^{J/\psi}(^1S_0^{[8]})\rangle$	$\langle \mathcal{O}^{J/\psi}(^3P_0^{[8]})\rangle/m^2$
Hamburg	$0.168 \pm 0.046$	$3.04 \pm 0.35$	$-$ 0.404 $\pm$ 0.072
ANL	$-$ 0.713 $\pm$ 0.364	11 ± 1.4	$-$ 0.312 $\pm$ 0.151
IHEP	$0.117 \pm 0.058$	$5.66 \pm 0.47$	$0.054 \pm 0.005$
PKU set 1	0.05	7.4	0
PKU set 2	1.11	0	1.89

Table: Selected fittings for the  $J/\psi$  CO LDMEs in units of  $10^{-2}$  GeV<sup>3</sup>.

• The SDCs at large  $p_T$  of P-wave channels are negative at NLO, which lead to cancellation between  $^3S_1^{[8]}$  and  $^3P_J^{[8]}$  channels if the corresponding LDMEs are both positive or both negative.

## More about existing fittings

- Hamburg (Butenschön & Kniehl, PRD 84, 051501 (2011)): World data fitting with  $p_T > 3$ Gev including  $e^-p$  collision data, contradicts with polarization measurements ( $J/\psi$  polarization puzzle).
- ANL (Bodwin et al., PRD 93, 034041 (2016)): Combine leading log re-summation from LP fragmentation with NLO fixed order calculation and fit with hadron production data with  $p_T > 10$ Gev.
- IHEP (Feng et al., PRD 99, 014044 (2019)): fit both  $J/\psi$  hadron production and polarization data with  $p_T > 7$ Gev.
- PKU (Ma, Wang & Chao, PRL 106, 042002 (2011)): fit with  $p_T$  > 7Gev, the values listed in the table are boundary values, only two combinations are extracted.
- All the existing fittings for the three CO LDMEs are rather sensitive to the choices of data sets and fitting strategies (even the sign can change). Only two linear combinations are well constrained with large  $p_T$  data!

#### Two scenarios

The current situation of spin-1 *S*-wave quarkonium production at hadron colliders can be summarized as

- ${}^1S_0^{[8]}$  dominance: naturally gives almost un-polarized predictions.
- The bulk of the cross section comes from the remnant of the cancellation between  ${}^3S_1^{[8]}$  and  ${}^3P_J^{[8]}$  channels.
- Any linear combination of the above scenarios are allowed.
- The fit in the framework of NRQCD factorization cannot support or rule out  $^1S_0^{[8]}$  dominance because there are 3 color-octet LDMEs but only 2  $p_T$  scalings from the SDCs  $(1/p_T^4$  and  $1/p_T^6)$ .

# pNRQCD in strong coupled region

- Potential NRQCD (pNRQCD) (Pineda & Soto, NPB 64, 428 (1998); Brambilla *et al.*, NPB 566, 275 (2000), RMP 77, 1423 (2005)) follows from NRQCD by integrating out the modes associated with scales larger than  $mv^2$ .
- The strong coupled region is fulfilled by non Coulombic quarkonium states such as  $J/\psi, \psi(2S)$  and excited  $\Upsilon$  states. The degree of freedom is the singlet field  $S(x_1,x_2)$ , which describes the  $Q\bar{Q}$  in a color-singlet state.
- In the strong coupled region, the NRQCD LDMEs can be expressed in terms of wave-functions at the origin and universal gluonic correlators, which significantly reduces the number of independent LDMEs.

```
Brambilla et al., PRL 88, 012003 (2002), PRD 67, 034018 (2003); Brambilla et al., JHEP 04 (2020) 095;
```

Brambilla, Chung & Vairo, PRL 126, 082003 (2021), JHEP 09 (2021) 032.



#### NRQCD LDMEs in pNRQCD

In the strong coupled region, at leading order in quantum mechanic perturbation theory, we have (neglect corrections of order  $1/N_c^2$ ,  $v^2$ )

$$\langle \mathcal{O}^V(^3S_1^{[1]})\rangle = 2N_c \times \frac{3|R_V^{(0)}(0)|^2}{4\pi},$$
 (3a)

$$\langle \mathcal{O}^V(^3S_1^{[8]})\rangle = \frac{1}{2N_c m^2} \frac{3|R_V^{(0)}(0)|^2}{4\pi} \mathcal{E}_{10;10},$$
 (3b)

$$\langle \mathcal{O}^V(^1S_0^{[8]})\rangle = \frac{1}{6N_c m^2} \frac{3|R_V^{(0)}(0)|^2}{4\pi} c_F^2 \mathcal{B}_{00},$$
 (3c)

$$\langle \mathcal{O}^V(^3P_0^{[8]})\rangle = \frac{1}{18N_c} \frac{3|R_V^{(0)}(0)|^2}{4\pi} \mathcal{E}_{00},$$
 (3d)

where  $c_F = 1 + \frac{\alpha_s}{2\pi} [C_F + C_A (1 + \log \Lambda/m)] + O(\alpha_s^2)$  in the  $\overline{\rm MS}$  scheme at the scale  $\Lambda$ ,  $R_V^{(0)}(0)$  is the wave-function at the origin,  $\mathcal{E}_{10:10}$ ,  $\mathcal{B}_{00}$ , and  $\mathcal{E}_{00}$  are universal gluonic correlators of dimension 2 defined by:



#### Gluonic correlators

$$\begin{split} \mathcal{E}_{10;10} &= \left| d^{dac} \int_{0}^{\infty} dt_1 \, t_1 \int_{t_1}^{\infty} dt_2 \, g E^{b,i}(t_2) \right. \\ &\times \Phi_0^{bc}(t_1;t_2) g E^{a,i}(t_1) \Phi_0^{df}(0;t_1) \Phi_\ell^{ef} |\Omega\rangle \Big|^2, \end{split} \tag{4a}$$

$$\mathcal{B}_{00} = \Big| \int_0^\infty dt \, g B^{a,i}(t) \Phi_0^{ac}(0;t) \Phi_\ell^{bc} |\Omega\rangle \Big|^2, \tag{4b}$$

$$\mathcal{E}_{00} = \Big| \int_0^\infty dt \, g E^{a,i}(t) \Phi_0^{ac}(0;t) \Phi_\ell^{bc} |\Omega\rangle \Big|^2, \tag{4c}$$

where  $\Phi_0(t,t')=\mathcal{P}\exp[-ig\int_t^{t'}d\tau\,A_0^{\mathrm{adj}}(\tau,\mathbf{0})]$  is a Schwinger line.

Note that the above correlators are not positive definite in dimensional regularization since the power divergences are automatically subtracted.



### Cross section ratios in pNRQCD

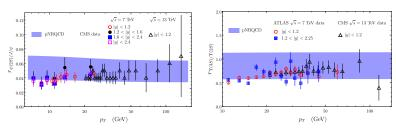


Figure: Left: pNRQCD predication compared with CMS data at  $\sqrt{s}=7$  TeV (JHEP 02, 011 (2012) ) and at  $\sqrt{s}=13$  TeV (PLB 780, 251 (2018)); Right: pNRQCD predication compared with ATLAS data at  $\sqrt{s}=7$  TeV (PRD 87, 052004 (2013)) and CMS data at  $\sqrt{s}=13$  TeV (PLB 780, 251 (2018))

- The prediction is based on NRQCD factorization ( $p_T$  dependent) and pNRQCD relations of the LDMEs ( $p_T$  independent).
- The discrepancy at low  $p_T$  region indicates the breaking of NRQCD factorization in that region (below 10 Gev, 20 Gev ).

#### Evolution of $\mathcal{B}_{00}$

 $\mathcal{B}_{00}$  has the scale dependence at one-loop in a way that  $c_F^2\mathcal{B}_{00}$  is scale invariant at one-loop level.

With  $c_F = 1 + \frac{\alpha_s}{2\pi} [C_F + C_A (1 + \log \Lambda/m)] + \mathcal{O}(\alpha_s^2)$ , we have

$$\frac{d\mathcal{B}_{00}(\mu)}{d\log(\mu)} = \mathcal{B}_{00}(\mu) \left[ -\frac{\alpha_s}{\pi} + \mathcal{O}(\alpha_s^2) \right],\tag{5}$$

which leads to the RG-improved evolution expression

$$\mathcal{B}_{00}(m_b) = \mathcal{B}_{00}(m_c) \left( \frac{\alpha_s(m_b)}{\alpha_s(m_c)} \right)^{\frac{2C_A}{\beta_0}} = 0.774 \times \mathcal{B}_{00}(m_c), \tag{6}$$

with  $\beta_0 = \frac{11}{3}C_A - \frac{2}{3}n_f$ ,  $n_f = 4$ ,  $m_c = 1.5 \text{GeV}$ ,  $m_b = 4.75 \text{GeV}$ .

The evolution of B<sub>00</sub> is numerical small.



#### Evolution of $\mathcal{E}_{10:10}$

At one-loop, we have

$$\mathcal{E}_{10;10}|_{\text{UV}}^{\text{one-loop}} = \frac{2\alpha_s}{3\pi} \frac{N_c^2 - 4}{N_c} \log(\mu) \mathcal{E}_{00}, \tag{7}$$

which also indicates the well-known evolution of the NRQCD LDMEs

$$\frac{d}{d\log\Lambda}\langle \mathcal{O}^V(^3S_1^{[8]})\rangle = \frac{6(N_c^2 - 4)}{N_c m^2} \frac{\alpha_s}{\pi} \langle \mathcal{O}^V(^3P_0^{[8]})\rangle. \tag{8}$$

The RG-improved evolution expression is

$$\mathcal{E}_{10;10}(m_b) = \mathcal{E}_{10;10}(m_c) + \frac{4}{3} \frac{1}{\beta_0} \frac{N_c^2 - 4}{N_c} \mathcal{E}_{00} \log \frac{\alpha_s(m_c)}{\alpha_s(m_b)}$$

$$\simeq \mathcal{E}_{10;10}(m_c) + 0.1 \mathcal{E}_{00}. \tag{9}$$

• The evolution of  $\mathcal{E}_{10;10}$  depends on  $\mathcal{E}_{00}$ . This has important implications as we will see later.

## Implications of the evolution of $\mathcal{E}_{10;10}$

• At large  $p_T$ , the following combinations are usually well constrained because of the large  $p_T$  behavior of the SDCs

$$\begin{array}{lcl} M_0^{\psi(nS)} & = & \langle \mathcal{O}^{\psi(nS)}(^1S_0^{[8]}) \rangle + 3.9 \langle \mathcal{O}^{\psi(nS)}(^3P_0^{[8]}) \rangle / m_c^2, \\ M_1^{\psi(nS)} & = & \langle \mathcal{O}^{\psi(nS)}(^3S_1^{[8]}) \rangle - 0.56 \langle \mathcal{O}^{\psi(nS)}(^3P_0^{[8]}) \rangle / m_c^2, \\ \end{array} \tag{10}$$

Ma, Wang & Chao, PRL 106, 042002 (2011),

$$\begin{array}{lcl} M_0^{\Upsilon(nS)} & = & \langle \mathcal{O}^{\Upsilon(nS)}(^1S_0^{[8]}) \rangle + 3.8 \langle \mathcal{O}^{\Upsilon(nS)}(^3P_0^{[8]}) \rangle / m_b^2, \\ M_1^{\Upsilon(nS)} & = & \langle \mathcal{O}^{\Upsilon(nS)}(^3S_1^{[8]}) \rangle - 0.52 \langle \mathcal{O}^{\Upsilon(nS)}(^3P_0^{[8]}) \rangle / m_b^2. \mbox{(11)} \end{array}$$

Han et al. PRD 94, 014028 (2016).

 The evolution makes it possible to determine the 3 correlators with 4 independent linear equations. Thanks to the evolution and universality of the correlators.



## Fitting strategies

- We use the measured prompt cross section data at the LHC:  $J/\psi, \psi(2S)$ : Chatrchyan *et al.* (CMS), JHEP 02, 011 (2012), Khachatryan *et al.* (CMS), PRL 114, 191802 (2015)  $\Upsilon(2S), \Upsilon(3S)$ : Aad *et al.* (ATLAS), PRD 87, 052004 (2013).
- We consider the feed-down fractions from P-wave quarkonia by using the measured feed-down fractions (Aad et al. (ATLAS), JHEP 07, 154 (2014) & Aaij et al. (LHCb), EPJC 74, 3092 (2014)),
- The feed-down fractions from the decays of  $\psi(2S) \to J/\psi + X$  and  $\Upsilon(3S) \to \Upsilon(2S) + X$  are given by the PDG.
- The NLO theory predictions are computed using the FDCHQHP package (Wan & Wang, Comput. Phys. Commun 185, 2939 (2014)).
- Instead of fitting12 color-octet LDMEs for  $J/\psi, \psi(2S), \Upsilon(2S), \Upsilon(3S),$  we only need to fit three gluonic correlators  $\mathcal{E}_{10;10}, \, c_F^2 \mathcal{B}_{00}, \, \mathcal{E}_{00}$  at the scale  $\Lambda = m_c$ , whose values at the scale  $\Lambda = m_b$  are obtained through evolution.

# Fitting strategies and parameter settings

• We obtain the wave-functions at origin through comparing the measured leptonic decays rates (Ablikim *et al.* (BESIII), PRD 85, 112008 (2012)) with the pNRQCD results at LO in v and NLO in  $\alpha_s$  (Brambilla *et al.* JHEP 04, 095 (2020)), which gives

$$|R_{J/\psi}^{(0)}(0)|^2 = 0.825 \text{ GeV}^3, \ |R_{\psi(2S)}^{(0)}(0)|^2 = 0.492 \text{ GeV}^3,$$
  
 $|R_{\Upsilon(2S)}^{(0)}(0)|^2 = 3.46 \text{ GeV}^3, \ |R_{\Upsilon(3S)}^{(0)}(0)|^2 = 2.67 \text{ GeV}^3.$ 

- The QCD renormalization scale and the scale for the PDF is set to be  $\sqrt{p_T^2+4m^2}$ , the NRQCD scales are set to be  $\Lambda=m$  with  $m_c=1.5$ Gev,  $m_b=4.75$ Gev,
- We take the theory uncertainties to be 30% and 10% of the central values for charmonium and bottomonium, respectively, which account for uncalculated corrections of higher order in  $v^2$ .

## Least square fitting results

$p_T$ region	$\mathcal{E}_{10;10}$ (GeV $^2$ )	$c_F^2\mathcal{B}_{00}$ (GeV $^2$ )	$\mathcal{E}_{00}$ (GeV $^2$ )
$p_T/(2m) > 3$	$1.14 \pm 0.12$	$-7.13 \pm 2.89$	$18.9 \pm 2.16$
$p_T/(2m) > 5$	$0.960 \pm 0.29$	$-1.29\pm6.63$	$16.0\pm5.11$

Table: Fit results for the correlators  $\mathcal{E}_{10;10}$ ,  $c_F^2\mathcal{B}_{00}$ , and  $\mathcal{E}_{00}$  for the two  $p_T$  regions in the  $\overline{\mathrm{MS}}$  scheme at the scale  $\Lambda=1.5$  GeV. The SDC  $c_F$  is computed for the charm quark mass m=1.5 GeV.

The uncertainties in above table are highly correlated.



# Fitting results in terms of $J/\psi$ LDMEs

$p_T$ region	$\langle \mathcal{O}^{J/\psi}(^3S_1^{[8]})\rangle$	$\langle \mathcal{O}^{J/\psi}(^1S_0^{[8]}) \rangle$	$\langle \mathcal{O}^{J/\psi}(^3P_0^{[8]})\rangle/m^2$
$p_T/(2m) > 3$	$1.66 \pm 0.18$	$-3.47 \pm 1.41$	$3.07\pm0.35$
$p_T/(2m) > 5$	$1.40\pm0.42$	$-0.63\pm3.22$	$2.59 \pm 0.83$

Table: Numerical results for the  $J/\psi$  color-octet LDMEs in units of  $10^{-2}~{\rm GeV^3}$ .

• The large uncertainties for  $p_T^{\rm cut}=5\times 2m$  mainly come from the lack of large  $p_T$  data from  $\Upsilon(nS)$  states and the strong cancellation between  ${}^3S_1^{[8]}$  and  ${}^3P_J^{[8]}$  channels at very large  $p_T$ .

## Compare with LHC production data

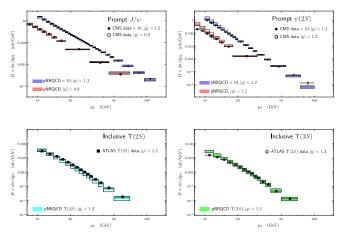


Figure: The  $p_T$ -differential cross sections at  $\sqrt{s}=7$  TeV. For each quarkonium state, the dotted outlined bands are pNRQCD results obtained by excluding that quarkonium data from the fit.

## Compare with existing fittings

	$\langle \mathcal{O}^{J/\psi}(^3S_1^{[8]})\rangle$	$\langle \mathcal{O}^{J/\psi}(^1S_0^{[8]})\rangle$	$\langle \mathcal{O}^{J/\psi}(^3P_0^{[8]})\rangle/m^2$
Hamburg	$0.168 \pm 0.046$	$3.04 \pm 0.35$	$-$ 0.404 $\pm$ 0.072
ANL	$-$ 0.713 $\pm$ 0.364	11 ± 1.4	$-$ 0.312 $\pm$ 0.151
IHEP	$0.117 \pm 0.058$	$5.66 \pm 0.47$	$0.054 \pm 0.005$
PKU set 1	0.05	7.4	0
PKU set 2	1.11	0	1.89
$p_T/(2m) > 3$	$1.66 \pm 0.18$	$-3.47 \pm 1.41$	$3.07 \pm 0.35$
$p_T/(2m) > 5$	$1.40 \pm 0.42$	$-0.63 \pm 3.22$	$2.59 \pm 0.83$

Table: Our fitting results and selected existing fitting results for the  $J/\psi$  CO LDMEs in units of  $10^{-2}$  GeV<sup>3</sup>.

• Our fitting results can be characterized by well constrained positive  $\langle \mathcal{O}^{J/\psi}(^3P_0^{[8]})\rangle$  and small negative  $\langle \mathcal{O}^{J/\psi}(^1S_0^{[8]})\rangle$ .

# $\Upsilon(nS)$ polarization predictions

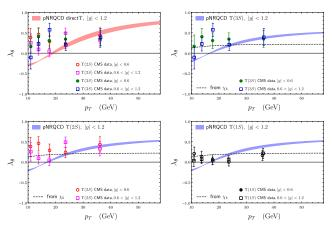


Figure: The polarization parameter  $\lambda_{\theta}$  in the helicity frame compared to CMS measurements (Chatrchyan et al., PRL 110, 081802 (2013)). The polarizations of  $\Upsilon$  from  $\chi_b$  decays are shown as black dashed lines.

# $J/\psi, \psi(2S)$ polarization predictions

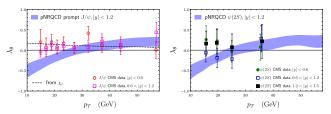


Figure: The polarization parameter  $\lambda_{\theta}$  in the helicity frame for  $J/\psi$  and  $\psi(2S)$  compared to CMS measurements (Chatrchyan *et al.*, PLB 727, 381 (2013)). The polarization of  $J/\psi$  from  $\chi_c$  decays is shown as a black dashed line.

- Our fitting results can simultaneously describe the polarization data of  $\psi(nS)$  and  $\Upsilon(nS)$  reasonably well,
- The  $\Upsilon(nS)$  states are more transversely polarized compared with  $\psi(nS)$  states at comparable values of  $p_T/m$  because  $\mathcal{E}_{00}$  is positive (larger  $\mathcal{E}_{10:10}$  at  $\mu=m_b$ ).

#### $\eta_c$ hadron production

Based on heavy quark spin symmetry:

$$\begin{split} &\langle \mathcal{O}^{\eta_c}(^1S_0^{[1]})\rangle = \tfrac{1}{3}\langle \mathcal{O}^{J/\psi}(^3S_1^{[1]})\rangle, \, \langle \mathcal{O}^{\eta_c}(^3S_1^{[8]})\rangle = \langle \mathcal{O}^{J/\psi}(^1S_0^{[8]})\rangle, \\ &\langle \mathcal{O}^{\eta_c}(^1S_0^{[8]})\rangle = \tfrac{1}{3}\langle \mathcal{O}^{J/\psi}(^3S_1^{[8]})\rangle, \, \langle \mathcal{O}^{\eta_c}(^1P_1^{[8]})\rangle = 3\, \langle \mathcal{O}^{J/\psi}(^3P_0^{[8]})\rangle, \\ &\text{and our fitting results of } J/\psi \text{ LDMEs, we plot our predictions on } \\ &\eta_c \text{ hadron production cross sections.} \end{split}$$

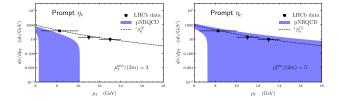
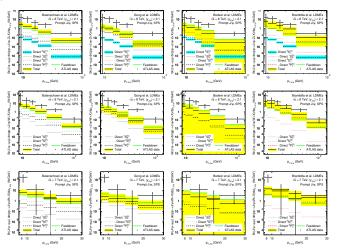


Figure: Production rate of  $\eta_c$  at the  $\sqrt{s} = 7$  TeV LHC in the rapidity range 2.0 < y < 4.5 compared with LHCb data (LHCb collaborations. EPJC 68 (2010) 401). The color-singlet contribution at leading order in v is shown as black dashed lines.

## $J/\psi + W/Z$ hadron production



Figures taken from M. Butenschön, B. Kniehl, PRL 130 (2023) 4, 041901. Our fitting is the only LDME set that can describe the data within error.

# Summary & conclusions

- With pNRQCD, we have expressed the spin-1 S-wave NRQCD LDMEs in terms of wave-functions at the origin and 3 flavor independent gluonic correlators, which significantly reduces the nonperturbative unknowns.
- Our fitting results constrain the P-wave CO LDMEs to be positive and disfavor the  ${}^1S_0^{[8]}$  dominant scenario.
- $\eta_c$  hadron production and  $J/\psi + W/Z$  production data agree well with our fitting within error. The fact that  $\Upsilon(nS)$  states are more transversely polarized compared with  $\psi(nS)$  states at comparable value of  $p_T/m$  also support our pNRQCD results.
- Our prediction on cross section ratios agree well with the experimental data at large  $p_T$  and the discrepancy at lower  $p_T$  indicates the breaking of NRQCD factorization.